

Year 2 Workshop – National Curriculum Assessments

What to expect and how to help your child.

Welcome!



We hope to provide you with as much information as we can so you have a good understanding of the assessment process in Year 2.

Aims:

- to inform you of the KS1 assessment process for this academic year
- to show you the end of Year 2 expectations
- to answer any questions, you may have

What do we assess?



- All End of KS1 assessments are made by TA, over the year, based on the children's progress and attainment in class. These TA judgements are supported by the KS1 SATs.
- Reading (TA & test)
- Writing (TA only)
- Grammar, Punctuation & Spelling (TA & test)
- Maths (TA & test arithmetic and reasoning/problem solving)
- Science (TA only)



How do we assess?

Teacher Assessment Framework

Children will be teacher assessed using this framework in Reading, Writing, Maths and Science. They will be assessed as either:

- working towards the expected standard;
- working at the expected standard;
- working at greater depth within the expected standard (except in Science where assessment will be have/not met the expected standard).

We need to have evidence that a pupil demonstrates attainment of all the statements within that standard and all the statements in the preceding standards. Any test results will contribute as evidence when forming the teacher assessment judgement.



SATs tests

- The KS1 tests are designed to assess the children's knowledge and understanding of the KS1 programmes of study in English and Maths.
- They provide a snapshot of children's attainment.
- Teachers must administer tests to help them arrive at a secure judgement for their final teacher assessment at the end of KS1.
- Test outcomes will be in the form of raw scores & scaled scores. A scaled score of 100 will always represent the 'expected standard'.



Scaled scores

How to convert key stage 1 raw scores to scaled scores

The tables show each of the possible raw scores on the 2017 key stage 1 tests. To convert each pupil's raw score to a scaled score, look up the raw score and read across to the appropriate scaled score. A scaled score of 100 or more shows the pupil has met the expected standard in the test.

Mathematics			Mathematics			Mathematics	
Raw score	Scaled score	R	aw score	Scaled score		Raw score	Scale
0	N		21	94	1	41	102
1	N		22	94	1	42	103
2	N		23	95	1	43	103
3	85		24	95	1	44	104
4	85	1	25	95	1	45	104
5	85	1	26	96	1	46	105
6	85		27	96	1	47	105
7	85		28	97	1	48	106
8	86		29	97	1	49	106
9	87	1	30	97		50	107
10	88	1	31	98	1	51	108
11	88	1	32	98		52	109
12	89	1	33	99		53	109
13	90	1 -	34	99		54	110
14	90	1 -	35	99		55	111
15	91	1 -	36	100		56	112
16	91	1 -	37	100		57	114
17	92		38	101		58	115
18	92		39	101		59	115
19	93		40	102		60	115
20	93		40	102			

English	reading	English
Raw score	Scaled score	Raw score
0	N	21
1	N	22
2	N	23
3	85	24
4	85	25
5	85	26
6	85	27
7	85	28
8	87	29
9	88	30
10	89	31
11	89	32
12	90	33
13	91	34
14	92	35
15	93	36
16	94	37
17	94	38
18	95	39
19	96	40
20	96	

English reading

Scaled

score

	grammar, and spelling	English punctuation	grammar, and spollig
Raw score	Scaled score	Raw score	Scaled score
0	N	21	98
1	N	22	99
2	N	23	99
3	85	24	100
4	85	25	101
5	85	26	101
6	85	27	102
7	86	28	103
8	88	29	104
9	89	30	105
10	90	31	106
11	90	32	106
12	91	33	108
13	92	34	109
14	93	35	110
15	94	36	111
16	94	37	113
17	95	38	115
18	96	39	115
19	97	40	115
20	97		



The SATs assessments



At the end of Year 2, children will take part in assessments in:

- Reading
- Maths
- Spelling, punctuation and grammar (this is optional but we choose to do this to support teacher assessment)

All assessments are due to take place during the month of May. It is important that your child attends school during this period.

Reading

The Reading Test consists of two separate papers:

- Paper 1 consists of a combined reading prompt and answer booklet. The paper includes a list of useful words and some practice questions for teachers to use to introduce the contexts and question types to pupils. The test takes approximately 30 minutes to complete, but is not strictly timed.
- Paper 2 consists of an answer booklet and a separate reading booklet. There are no practice questions on this paper. Teachers can use their discretion to stop the test early if a pupil is struggling. The test takes approximately 40 minutes to complete, but is not strictly timed.

The texts will cover a range of poetry, fiction and non-fiction.



Reading – skills assessed

The most crucial aspects of reading at the end of Key

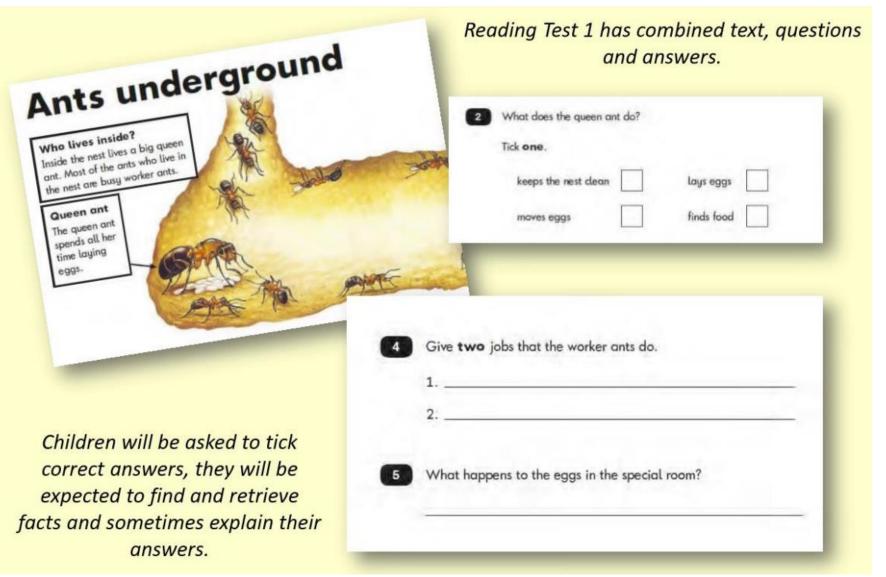
Stage 1 are:

KS1 Reading - Working at the Expected Standard - A Squash and a Squeeze - YouTube

- Accuracy (decoding familiar and unfamiliar words correctly)
- Fluency (speed and confidence)*
- Comprehension (drawing meaning from text)

*DfE guidance for fluency is that if a child can read 90 words per minute this gives teachers an indication to support their judgement of what is meant by fluent reading. The inference seems to be that children who can read at such speeds will be able to meet the **'Expected Standard'**.





A Place to Grow

Reading Test 2 will have a more challenging separate reading booklet and reading answer booklet.

poge 41

(poge 4)

Questions 1 – 8 are about The Blackbird and his Wife (pages 4 – 7)

Why did the king want to have the blackbirds?

What instrument did the blackbird play on the way to

Why was the blockbird's wife sod?

2

3



Once upon a time there lived a blackbird and his wife. They sang so sweetly that everyone passing beneath the tree would stop and listen. It was the most beautiful music; it was as though gold and silver rain were falling into your ears.

One day the king was passing and he heard the two birds singing. He said to his servants, "Catch those birds! I will keep them in a silver cage and they will sing to me." So the servants set a trap, but they only caught one of the birds: the blackbird's wife. They put her into a silver cage and



Ranking/Ordering



Number the sentences below from 1 to 4 to show the order they happened in the story.

The first one has been done for you.

William sent Bella to get help.



Fishermen came to rescue William.

The boat hit some rocks.

William went to sea on his boat.



1 mark



Find and Copy Questions



Look at the paragraph beginning The greedy man began to climb the vine...

Find and copy one word that means the same as sparkle.

Open-Ended Questions



At the end of the story, Bella was happy. Why?



1 mar

1 mar

Spelling, punctuation and grammar

The test consists of two separate papers:

- Paper 1: Spelling pupils to spell 20 missing words within a test booklet. The test is expected to take approximately 15 minutes to complete, but is not strictly timed.
- Paper 2: Grammar, Punctuation and Vocabulary a combined question and answer booklet focusing on pupils' knowledge of grammar, punctuation and vocabulary. Pupils will have approximately 20 minutes to complete the questions in the test paper, but it is not strictly timed.



Spelling, punctuation and grammar test sample questions:

Grammar, Punctuation and Vocabulary Paper



Why do the underlined words start with a **capital letter**?

On Saturday morning, Sarah and her family went on holiday to Scotland.

mar

1 mar

Circle the two nouns in the sentence below.

You have left your pencil on the bench over there.



Spelling, punctuation and grammar test sample questions:

Grammar, Punctuation and Vocabulary Paper



Tick to show whether each sentence is written in the **past tense** or the **present tense**.

Sentence	Past tense	Present tense
Aziz gave out the paint pots.		
Aziz spills water on the table.		
Aziz needed some glue.		



Spelling Paper

1 mark

- 1. I need to _____ my holiday suitcase.
- 2. The ______ is dark at night.
- 3. The snail hid inside its _____.

4. My friend has a new ______ sister.

Within the assessment, the spelling words are read out to the children to fill into the gaps within the sentences. In this example, the missing spelling words are: **pack, sky, shell** and **baby**.

Mathematics

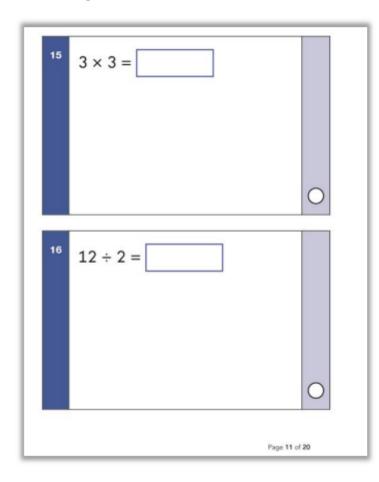
Children will sit two tests: Paper 1 and Paper 2.


- Paper 1: Arithmetic lasts approximately 20 minutes (but this is not strictly timed). It covers calculation methods for all operations.
- Paper 2: Reasoning lasts for approximately 35 minutes, which includes time for five aural questions. Pupils will still require calculation skills and questions will be varied including multiple choice, matching, true/false, completing a chart or table or drawing a shape. Some questions will also require children to show or explain their working out.

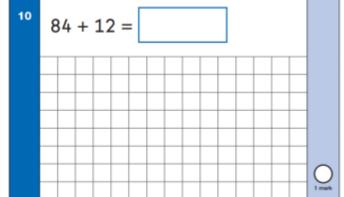


Mathematics test sample questions:

Maths Paper 1: Arithmetic









Mathematics

Maths Paper 2: Reasoning

		27 Sita has 50 raisins. She gives 23 to Ben. She gives 15 to Amy.	
Sita puts 2 shoes in each of these boxes.		How many raisins does Sita have left?	
How many shoes are there altogether? shoes	0	Show	
words digits		your	
thirty-eight 38		working	
40			
ninety-four	0	raisins	O 2 marks
Page 07 of 2	28		



How to help your child

- First and foremost, support and reassure your child that there is nothing to worry about and that they should always just try their best.
- Ensure your child has the best possible attendance at school.
- Support your child with any homework tasks vital to consolidate the week's learning.
- Reading, spelling and arithmetic (e.g. times tables) are always essential to practise.
- Talk to your child about what they have learnt at school and what book(s) they are reading (the character, the plot, their opinion).
- Make sure your child has a good sleep and healthy breakfast every morning!
- Praise and encouragement!!



How to help your child with reading

Listening to your child read can take many forms:

- First and foremost, focus developing an enjoyment and love of reading.
- Enjoy stories together reading stories to your child is equally as important as listening to your child read.
- Read a little at a time but often, rather than rarely but for long periods of time!
- Talk about the story before, during and afterwards discuss the plot, the characters, their feelings and actions, how it makes you feel, predict what will happen and encourage your child to have their own opinions.
- Look up definitions of words together you could use a dictionary, the Internet or an app on a phone or tablet.
- All reading is valuable it doesn't have to be just stories. Reading can involve anything from fiction and non-fiction, poetry, newspapers, magazines, football programmes, TV guides. Ask questions to support comprehension and inferencing skills.
- Visit the local library it's free!



How to help your child with writing

- Practise and learn weekly spelling lists make it fun!
- Encourage opportunities for writing, such as letters to family or friends, shopping lists, notes or reminders, stories or poems.
- Write together be a good role model for writing.
- Encourage use of a dictionary to check spelling.
- Allow your child to use a computer for word processing, which will allow for editing and correcting of errors without lots of crossing out.
- Remember that good readers become good writers! Identify good writing features when reading (e.g. vocabulary, sentence structure, punctuation).
- Show your appreciation: praise and encourage, even for small successes!



How to help your child with mathematics

- Consolidate the week's learning by completing the weekly homework practise with a variation of numbers as well.
- Play times tables games.
- Play mental maths games including counting in different amounts, forwards and backwards.
- Encourage opportunities for telling the time.
- Encourage opportunities for counting coins and money e.g. finding amounts or calculating change when shopping.
- Look for numbers on street signs, car registrations and anywhere else.
- Look for examples of 2D and 3D shapes around the home.
- Identify, weigh or measure quantities and amounts in the kitchen or in recipes.



Important to remember:

Don't worry if your child has a bad day on the test and does not perform as well as s/he has done over the school year.

- Your child's teacher assessment can override the test result
- These tests are only to support our teacher assessment

If at any point you have any questions or queries please see a member of Year 2 staff or phase leader.

