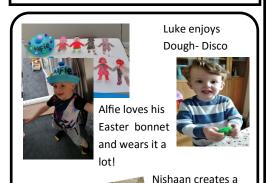
E-Safety

During the school closure, we know that children have a greater exposure to the online world. It is really important that they keep themselves safe. Children and parents can take part in a range of activities at:

https://www.thinkuknow.co.uk/

If you have any concerns, regarding your child's safety online, and you believe they are being targeted, you can report this through CEOP, the online police.

https://www.ceop.police.uk/safety-centre/







Faith celebrated her 4th birthday. Thank you for sharing your photo!

Happy Birthday to all children who celebrate in May

Amelia -Skye-Isla -Louis

Yuvraj-Haiden

Happy Ramadan to families who celebrate



If you have a family celebration or birthday that you wish to share, please contact us via our email address

ph.eyfshomelearning@perryhallmat.co.uk



Forky.

Send us pictures

of your creations.

Don't forget to send in your photos and any work you want to share, check or get marked.

Make sure you email your Year group on ...

ph.eyfshomelearning@perryhallmat.co.uk

Colman Avenue, Wolverhampton, WV11 3RT. Telephone number: 01902558538

School website: www.perryhall.co.uk

Email address: perryhallprimaryschool@wolverhampton.gov.uk

Executive Headteacher: Miss R Kohli

Perry Hall News! Nursery

Wednesday 6th May



A Place to Grow

Hope you are all safe and well!

As you will already know—Friday 8th May is VE day. To commemorate this



important time we have dedicated our third year group newsletter to finding out more about VE day and to celebrate its 75th anniversary. We have also included lots of your photos in this newsletter—thank you to all that have been sending them in—keep on sending them!

Please stay safe and get in touch via email or phone if you require any support. Miss Kohli



The key worker children at school have been busy decorating Miss Kohli's office window!



Sehaj has created a rainbow with his family at home, using coloured sweets!



The staff across have created a fun video sending you all a message. To view it please visit the school website or click on the link below:

Video Link

Dear Parents and Children,
During these difficult times, I have really
enjoyed seeing the photos of the activities
completed by our Nursery children. They
have certainly put a smile on my face!
Every photograph has reminded me that
better times are just around the corner. I
look forward to seeing all soon, but in the
meantime keep sending in your wonderful
photos and message. They brighten up
our day.

Mrs Powell xx



VE Day Teddy Bears Picnic

Celebrate VE day 2020 at home with your family. Work together to prepare and enjoy you teddy bears picnic.

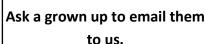






Do you notice the bunting (flags) in the VE day photo? You can create you own, it's easy! Watch this video for some ideas. https://www.youtube.com/watch? v=6Hc hRTEIH4&feature=voutu.be

Enjoy your teddy bears picnic. If you get chance take some photos we'd love to see them.







ph.eyfshomelearning@perryhallmat.co. Here are a few ideas

Help your family to create some picnic food using ingredients vou have in the house.

Sandwiches- Crisps-Samosas -Fruit-Salad-Cakes-Ice cream-



Choose your favourite bear

story to read together with

your family. If you haven't

worry. Have a look online.

got any at home, don't

or YouTube.

Find your teddies or soft toys and a blanket. Position inside or outside.





Lots of children have been enjoying Supertato.



Isla's mission to catch Evil Pea!

Darcey's vegetables had a race, see the winner on the podium.





Listen to Sam and his Dad remembering the war on Cbeebies radio.

https://www.bbc.co.uk/cbeebies/radio/ my-cbeebies-special-day-remembering

Sam talks about his Dad's shiny medal collection.

Can you create you own medal?

You could draw/paint a medal, or use a cake case or paper plate? If you want to be even more adventurous, you might want to make a salt dough medal?





Outdoor adventures.

Ella created mini-beasts using pebbles and paint. When she had finished, she made them a home.

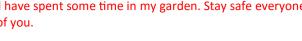
Shamsher enjoys planting at home.





Elsie's enormous sandy shoes

This week, I've been doing lot's of cooking. I've been making curries, stir fries and casseroles. Mr Saunders favourites are my cheese scones and my date and walnut cakes. I'm learning lots of new skills and have spent some time in my garden. Stay safe everyone, missing all of you.



Mrs Saunders.



William's squirrel adventure

William felt upset when a squirrel ate his sunflower plant. He made a 'no squirrels' poster.



The next day, William made a bird feeder out of a milk carton for the birds . . . and the squirrel!

Hi everyone,

It continues to feel strange not having the Perry Hall family all together, but we are thankful that we can communicate through class emails and phone messages. Your photos of the wonderful activities you are doing at home really help us all. Be good to your parents/carers as they are trying really hard to teach you new things. I can not wait to see you all back, but in the meantime, stay safe and look after each other. Mrs Russell

It's brilliant to see so many families working together in the kitchen at home. Cooking is a great learning opportunity. Listening to instructions, hand hygiene, weighing and measuring, pouring and mixing, waiting and most importantly—tasting!

Here are some of the delicious foods we've seen since the last newsletter.



Millie's been making pizza!

Her new favourite lunch.

Neve has baked a delicious cake topped with fresh strawberries!





Simran's scrumptious samosas!



Phoebe has also made a cake. She then had a yummy afternoon tea with her family.

To celebrate VE day, try some war time recipes on this link. Always ask a grown up to help

https://www.twinkl.co.uk/resource/t2-h-4750-wartime-recipe-booklet



VE day. Talk about your past.

See if you have any old family photographs that you can share. Talk about the photos and how you have changed.

Talk to grandparents on the phone or a video call. Ask them to tell.

Talk to grandparents on the phone or a video call. Ask them to tell you a story about when they were little.



Share this beautiful animation from Cbeebies which touches on the topic of war for young children.

https://www.bbc.co.uk/cbeebies/watch/poppies.



Email us your poppy creations.

Hi everyone,

I have been looking at all of the fantastic photos you have been emailing in. They have put a big smile on my face. I miss you all and cannot wait to see you all again soon. In the meantime, stay safe look and after yourselves .

Mrs Heer

VE DAY

On Friday 8th May, our country (as well as countries all across Europe) will come together to commemorate VE Day's 75th anniversary.

VE Day stands for Victory In Europe Day and although it was not the end of the Second World War, it was the end of fighting in Europe. In 1945, this was a day of celebration, with street parties and celebrations lasting for days! As it's the 75th anniversary, we would like you to take part in this celebration too and across this newsletter you will find activities to help you do so.

One way you could celebrate is by holding your own 'Stay At Home Street Party' by

decorating your home in red, white and blue or bunting, wearing those colours and having your own picnic in the garden or in your home. Please send in any photos of your celebrations for us to share!



VEDAY
75TH ANNIVERSARY
A SHARED MOMENT OF CELEBRATION

8-10 MAY 2020



STAY AT HOME STREET PARTY!

Friday 8th May 2020

Which aeroplane will travel the furthest?

Make some paper aeroplanes with your family and test how far they travel. There are some templates on Twinkl.



To receive free access, use 'PARENTSTWINKLHELPS'

Or create your own using paper and your imagination

Fun with phonics at home

Jack has been searching for objects at home that begin with the /t/ sound. He has been practising his letter formation too!





Willow has been searching for letters whilst going for a walk.

Have you tried these ideas?